

IJARCCE

ISSN (Online): 2278-1021 ISSN (Print): 2319-5940

Filtering intrusion detection alarms Using Ant Clustering approach

Salah Ghodhbani¹, Farah Jemili²

Student, Department of Computer Engineering, Sousse University, ISG, Tunisia¹
Assistant Professor, Department of Computer Engineering, Sousse University, ISITCOM, Tunisia²

Abstract: With the growth of cyber attacks, information safety has become an important issue all over the world. Many firms rely on security technologies such as intrusion detection systems (IDSs) to manage information technology security risks. IDSs are considered to be the last line of defense to secure a network and play a very important role in detecting large number of attacks. However the main problem with today's most popular commercial IDSs is generating high volume of alerts and huge number of false positives. This drawback has become the main motivation for many research papers in IDS area. Hence, in this paper we present a data mining technique to assist network administrators to analyze and reduce false positive alarms that are produced by an IDS and increase detection accuracy. Our data mining technique is unsupervised clustering method based on hybrid ANT algorithm. This algorithm discovers clusters of intruders' behavior without prior knowledge of a possible number of classes, then we apply K-means algorithm to improve the convergence of the ANT clustering. Experimental results on real dataset show that our proposed approach is efficient with high detection rate and low false alarm rate.

Keywords: Intrusion detection system, Alarm filtering, ANTClass, ant clustering, intruders' behaviors, false alarms

I. INTRODUCTION

With the explosive increase in number of services accessible through the Internet, information security needs to be carefully concerned and a sufficient protection is needed against cyber attacks. Intrusion detection systems essential component in computer security. lt monitors target activities, collects and inspects audit data looking for evidences of intrusive behaviors. When it detects suspicious or malicious attempts, an alarm is raised giving the network administrator the opportunity to react promptly. IDS can be classified as Host-based Intrusion Detection System (HIDS) which protects a certain host or system, and Network-based Intrusion detection system (NIDS), which protects a network of hosts and systems [2]. The NIDS uses the audit data; an audit trail is a record of actions on a system that are logged to a file in chronologically

sorted order. The alarms generated by a NIDS inform network administrators that their network possibly under attack [1]. However, NIDS might generate huge amount of alarms during the detection exhausts system administrator stage, rendering a large amount of a false alarms. So we more intelligent attack analysis to deal with need false alarms problems and increase detection accuracy.

Various techniques have been proposed to analyze alarms and reduce false positives. Ning and Xu [3] proposed a technique that automatically learn attack strategies as acyclic graphs and extract them from correlated intrusion alarms. Kruegel et [4] real-time verification of performed attacks the NIDS reduces the priority of non real differentiates thus, between relevant alarms. Rachman [5] positioned data



ISSN (Online): 2278-1021 ISSN (Print) : 2319-5940



mining layer, to represent the baseline of security combining ANT and K-mean algorithms. system deployment and to analyze new data against ANT preprocessed the data to produce a number this baseline,

as an analysis layer within NIDS. Julisch and Dacier [6] handled alarms by identifying root causes and We empirically show, using real world data that our removing them. Cuppens et al. [7] analyzed alarms proposed technique uncovers attack vectors hiding in by implementing functions to manage, cluster, merge normal clusters. That is, it reduces false negatives and correlate alarms.

et al. [8] proposed Self-Organizing (SOM) coupled with Bayesian networks for But, their SOM work resulted in fixed network architecture in terms of number and map ANTClass based on Growing Hierarchical Self-Organizing Map which (GHSOM) adjusts its topology during the process according to the inputs data learning to reduce false positive alarms and to svstem administrators in analyzing alarms generated by the IDS. The proposed algorithm aims to explore the hidden structure of alarm data, and to A. Ant based clustering uncover false alarms (FP & FN) hiding in normal Ant colonies provide a means to formulate some clusters. Considerably, a data sample consisting of powerful tested using the proposed approach. were The on results show that the proposed algorithm outperforms literature. and from 16% to 4% respectively. A major limitation clustering objects by using a the methods used led to increase false positives. this work, we propose a system based ANTClass [10] algorithm, for the first time, as Ant clustering approach for the problem of alarm filtering. Our approach, presents an unsupervised learning method that does not assume prior knowledge of the structure of the data, which supports administrators explore alarms pattern in order to analyze intruders' behaviors and to uncover false positive and false negative alarms. The proposed method provides better detection and lower false positive rate by

clusters with centers of intruders' behaviors. On the other hand, K-mean algorithm is applied to refine the final results of ANT module to get a more uniform partition of clusters.

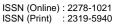
produced by the NIDS and it competes well with Maps other data mining techniques like SOM and GSOM. alarm This paper is organized as follows. provides a background on ant based clustering and algorithm. Section 3 explains units arrangement. . In [1] a data mining technique architecture of ANTClass method for alarms filtering. Section 4 presents and discusses results. The last section offers the conclusions.

II. BACKGROUND ON ANT CLUSTERING

An easy way to comply with the conference paper formatting requirements is to use this document as a template and simply type your text into it.

nature-inspired heuristics for 1849 data patterns including 6 web attack scenarios clustering problems. Several clustering methods based ant behavior have been proposed Ant-based clustering sorting first SOM algorithm in terms of both false positives and introduced by Deneubourg et al. [10] He proposed false negatives which reduced from 15% to 4.7% the basic ant model for clustering. He focused on group of real-world in the previous solutions of alert correlation is that robots. In his model, the ants would walk randomly on the workspace, picking or dropping one data on element from it. The ants possessed only local perceptual capabilities. They could sense surrounding objects were similar or not to the object, they were carrying. Based on this information, they would perform the pick or drop action.

> The basic model (BM) of Deneubourg described as follows: The data items are randomly scattered into a two-dimensional grid. Initially, each data multi-dimensional object that represents а



1



International Journal of Advanced Research in Computer and Communication Engineering Vol. 3, Issue 12, December 2014

pattern is randomly distributed over the 2D space. Each ant moves randomly around this grid picking IF $f(O_i) \ge k_2 s$ and dropping the data items. The decision to pick up or drop an item is random but is influenced by the data items in the ant's immediate neighborhood. The probability of dropping an item is increased if are surrounded with similar data neighborhood. In contrast, the probability of picking an item is increased if a data item is surrounded by dissimilar data, or when there is no data in its neighborhood. In this way, clustering of the elements on the 2D grid is obtained.

Lumer and Faieta [11] modified Deneubourg et al.'s • BM [10] using a dissimilarity-based evaluation of the of data object oi with the other data object oj local density, in order to make it suitable for data present in the neighborhood of oi clustering and it has subsequently been used in data mining [12]. This algorithm is called LF model or • standard ant clustering algorithm (SACA). In this objects (oi, oi) algorithm, each ant-like agent cannot communicate with each other, and they can only sense the . similarity of the objects in their immediate region. Lumer and Faieta [11] have introduced the notion of short-term memory within each agent. Each ant . remembers a small number of locations where it has successfully dropped an item. And so, when picking a new item this memory is consulted in order to bias the direction in which the ant will move. Thus, the ant tends to move towards the location it last dropped a similar item. Lumer and Faieta [11] define picking up (Pp) and dropping probabilities (Pd) as described below:

-
$$P_P(O_i) = \left(\frac{k_1}{k_1 + f(O_i)}\right)^2$$
 (1)

$$2 f(O_i)$$
 IF $f(O_i)$ < $k_2 z$ - $P_d(O_i) =$

$$\frac{\frac{1}{S^2} \sum_{O_j \in R_S (r(O_i))} \mathbf{1} \left\{ -\frac{f(O_i, O_j)}{\alpha} \quad \text{IF} \quad f > 0 \right\}$$

$$- f(O_i) = \mathbf{1}$$

Else

Where:

- f(oi) is a measure of the average similarity
- d(oi, oj) is the dissimilarity between pair of
- α is a factor that defines the scale for dissimilarity
- k1 and k2 are two constants that play a role similar to k1 and k2 in the BM.

Gutowitz [13] improved this model by giving the ants the capacity to sense the complexity of their neighborhood. The ants would not try to pick or drop anything in areas with low complexity. These complexity-seeking ants were able to avoid actions that did not contribute to the clustering process, performing their task more efficiently. Monmarche [9] proposed an algorithm where several objects are allowed to be on the same cell of the workspace grid. Each cell with one or more objects together corresponds to a cluster. Each ant is also capable of carrying more than one object at a time. Ngenkaew [14] proposed two multiple pheromone concepts in ant based clustering with ant nest algorithm and with ant memory algorithm. Artificial Trailing pheromone and Foraging pheromone help ants to decide which direction to go or where to



International Journal of Advanced Research in Computer and Communication Engineering Vol. 3, Issue 12, December 2014

ISSN (Online): 2278-1021 ISSN (Print): 2319-5940

pick up or drop the item of food. Handl [15] presented a comparative study of the performance of ant-based clustering against traditional methods. Study realized that ant clustering is very fast algorithm for high-dimensionality data and its interesting features like no assumption on the shape of the clusters, automatic identification of the number of the clusters and robust behavior to the effects of outliers.

Brown et. al [16] proposed hierarchical clustering by movement zone around each Worker ants move only in this zone. Then resulting clusters are merged by the queen ant through a connection. Li et. al [17] proposed a new distance based on reachability for calculating the paths between two objects, called distance with connection. Jiang et. al [18] redefined the behavior of ant and colony similarity. Groups of objects are one by one to be artificial ants. This activated method does not search for the sample objects as ants are the objects themselves. It can reduce the number of iterations. Feghi et. al [19] presented a Adaptive Ant-based Clustering Algorithm clustering data sets. The algorithm takes into account properties of aggregation pheromone and perception of the environment.

B. ANTClass algorithm

Monmarche [20] [21] combined the stochastic and principles of clustering exploratory ants with the deterministic and heuristic of the popular k-means algorithm in order to improve the convergence of the ant-based clustering algorithm. The proposed hybrid method is called AntClass and is based on the work of Lumer and Faieta [11]. The AntClass algorithm allows an ant to drop more than one object in the cell. forming heaps of objects. Another important contribution of this algorithm is that it also makes use of hierarchical clustering, implemented by allowing ants to carry an entire heap of objects

III. ALARMS FILTERING SYSTEM BASED ON ANTCLASS ALGORITHM

This section describes the structure and the implementation of the alarms filtering system. This system try to adapt ANTClass algorithm to alarms filtering problem .it consists of 3 modules: alarms preprocessing, ANT algorithm application, K-means algorithm Application. In fig 1 we present the general architecture of the proposed system.

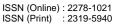
Before detailing our approach we suggest presenting the notion of typical behavior which constitutes the central point of this approach. We believe that the various types of alarms generated by one NIDS for couple of machines in every connection in interval of time can be representative of the nature of this session. Besides, this behavior can be similar for several machines in connection for the periods. Then, the classification behavior in a number of typical behaviors can create coherent clusters of the data which significant potential scenarios of attacks.

A. Alarms preprocessing module

Firstly this module receives alarms from different NIDS installed in the network and extracts important information from each brut alert received. Alerts are retrieved from log files generated by NIDS and they represent an events produced by many machines (with IPextern) trying to connect to number of internal machines (with IPintern). module creates a preprocessing number of vector called VC from alerts wich reflect intruder behavior in window of time. For a certain window of time, the numbers of alarms of type i for pair (IPint, IPext) is calculated. As а result. aggregated alarm data vector called represented below:

- [DT, IPextern, IPintern] = #a1, #a2. . . #an where

 DT represents an interval of time,
- IPextern represents the IP of external machines,





International Journal of Advanced Research in Computer and Communication Engineering Vol. 3, Issue 12, December 2014

IPintern represents the IΡ machines.

i

In the next sections we propose to exploit results of Pdc to further continue in this direction when moving alarms preprocessing module in order to create a classification intruders' behaviors usina called clustering method **ANTClass** which hybridization of Ant clustering and K-means algorithm.

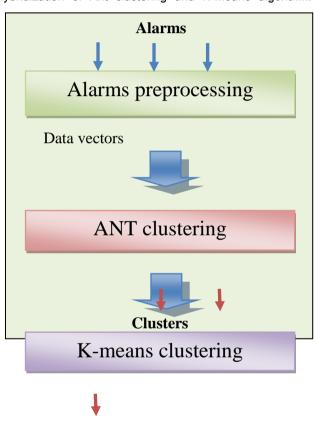


Fig1. Alarm filtering system architecture

B. Application of ANT algorithm

This module receives data vectors produced by "alarms preprocessing module" in order to create a preliminary classification of intruders' behaviors which reflect the different actions of intruders in local machine. Hence, we use the Ant algorithm to apply ant algorithm is clustering of data vectors; the presented in fig 2. Firstly the ants are located

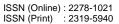
internal randomly on the 2D board. Then each ant performs a move and possibly drops or pick up an object #ai represents the number of alarms of type (which represent in our case a data vector). Each ant selects a random direction (among the 8 possible directions). Then each ant has a probability next, else it flows randomly a new direction. We note that each ant has a speed parameter which tells of how many steps it will move in the selected direction before stopping again also the ant has a which tells how many object transports. Once it has moved, the ant may possibly pick up or drop an object as described in formulas (1) and (2). Finally we note that the criterion of this algorithm is simply the number of iterations.

- Initialize randomly the ants positions
- Repeat
- For each ant anti Do
 - (a) Move anti
 - (b) If anti does not carry any object Then look at the cells in the neighborhood of anti location and possibly pick up an object

Fig 2.Ant algorithm

C. Application of K-means algorithm

The previous algorithm based on ants only has the major advantage to providing a relevant partition of the data without any initial information about the future classification. However two important problems remain. The first one is due to the fact that some objects are not assigned to any heaps when the ant algorithm stops what we call "isolated" objects which are alone on the board. The second problem is that an object has been assigned to a wrong heap then can take а long time until the object transported to the right cluster. So we propose to combine ant based clustering algorithm with k-means algorithm in order deal with those problems. Hence, in this section we use k-means algorithm to remove





International Journal of Advanced Research in Computer and Communication Engineering Vol. 3, Issue 12, December 2014

quickly obvious errors and provide an efficient heuristic for assigning "isolated" objects.

The Ant algorithm provide a initial partition of clusters, then K-means algorithm computes the center of each clusters then it computes a new partition by assigning every object to the heap with center is the closest to that object. This cycle is repeated during a given number of iteration or until the assignment has not changed during one cycle. In fig 3 we present K-means algorithm. The

- Take as input the partition P of the data set
 found by the ants in the form of k heaps H1,...,Hk,
- 2. Repeat
 - (a) Compute O center (H1), ..., O center (Hk),
 - (b) Remove all objects from all heaps,
 - (c) For each object $Oi \in E$:
 - Let Hj, j ∈ [1,K] be the heap which center is the closest to Oi,
 - ii Assian Oi to Hi

Fig 3.K-means algorithm

IV. EMPIRICAL WORK

A. Implementation

We have implemented our proposed approach with normal behavior java language, using eclipse software, and we have this approach to a real dataset which applied retrieved from NIDS: Snort [1] log files. These files included 32031 alarm event records generated over duration of 20 days, from 20/11/2004 to 10/12/2004. These alarm events were produced by 4638 external machines trying to connect to 288 internal machines. The logs generated by SNORT include 16 real attack scenarios and one non-attack/normal scenario as identified by the domain expert. Attack scenarios scenarios brute force on POP3. scenarios crawler Web, 2 scenarios Web IIS, scenarios scanner of vulnerability, 1 scenario IIS

provide an efficient attack against apache server, 3 scenarios brute force objects.

against FTP server, and 1 scenario SNMP attack[1].

In order to evaluate our system, we have divided the dataset into 4 sets as it shown in Table 1.

Table 1.Test and training data set

Data set	Number	Number of	Number of
	of alerts	data vectors	windows
Test 1	166	50	10
Test 2	2815	1693	159
Test 3	11962	4000	330
Training	32031	12000	435

B. Experimentation

The main criteria that we have considered in the experimentation of our system are the detection rate, false positive rate and false negative rate.

- Detection Rate (DR): is defined as the number of attack scenario correctly classified by our system divided by the total number of test examples.
- False positive rate (FPR): is defined as the proportion that normal data is falsely detected as attack behavior
- False negative rate (FNR): is defined as the proportion that attack data is falsely detected as normal behavior.

Table 2.Comparison of results

Data set	FPR	FNR	DR
Test 1	166	50	10
Test 2	2815	1693	159
Test 3	11962	4000	330
Training	32031	12000	435

Table 2 shows that the low rate of FP and FN are generated with Test3 data set, so we can note that the rate was improved by increasing the size of the dataset; what means that the addition of new normal connections moves closer to the profile establishes in the real profile of the users. Also the



International Journal of Advanced Research in Computer and Communication Engineering Vol. 3, Issue 12, December 2014

ISSN (Online): 2278-1021 ISSN (Print) : 2319-5940

Table 2 shows that DR is improved by increasing [1] N. Mansour, M. I. Chehab, and A. Faour, "Filtering intrusion the number of data set element.

Table 3. Comparison of results

Approach	FPR	FNR
ANTClass	2%	2%
GHSOM	4.7%	4%
SOM	15%	16%

Table 3 shows the results of our proposed ANTClass on the testing data and how it compares with other system which used the same datasets: GHSOM [1] and SOM [2]. Results show high [7] performance of our system. The approach based on alerts ANTClass gives the smallest false rates ANTClass outperforms SOM and GHSOM on false positives and false negatives. Our system showed a [9] reduction in false positives to 2% and of false negatives to 2%.

V. CONCLUSION

We have proposed a data mining technique based on ANTClass algorithm, to deal with the problem of [11] E.D. Lumer and B. Faieta, "Diversity and adaptation in populations the huge number false alarms, which represent a new decision support layer for network administrators analyze and sort out alarms generated by a [12] intrusion detection (NIDS). The network system application of our system in alarms filtering in intrusion detection context helps detect attacks and reduce false alarms with very considerable rates. There are still some challenges in our system. First, we can improve the clustering method in order to approximate the right number of classes. Secondly can improve our system by integrating prediction module allows the of which prevention intruders' actions.

ACKNOWLEDGMENT

The authors would like to thank Dr. Ahmed Faour of Beirut Arab University, Lebanon. for his comments on an initial version of this work.

REFERENCES

- detection alarms," Cluster Computing, vol. 13, no. 1, pp. 19-29, Sep. 2009..
- Przemyslaw kazienko, Piotr Dorosz. Intrusion Detection Systems [2] (IDS) -Part 2- Classification, Methods and Techniques. IT FAQ 2003: 1(4):17-22.
- P.Ning, D.Xu,: Learning attack strategies from intrusion alerts. In: Proc. 10th ACM Conf. on Computer and Communications Security, pp. 200-209. Washington D.C. 2003
- Kruegel, C., Robertson, W., Vigna, G.: Using alert verification to identify successful intrusion attempts. Pract. Inf. Process. Commun. **27**(4), 220–228 .2004
- Rachman, O.: Baseline analysis of security data. Securimine Software Inc. 2005. http://www.securimine.com
- Julisch, K., Dacier, M.: Mining intrusion detection alarms for actionable knowledge. In: Proc. International Conference on Knowledge and Data 366-375. Discovery Minina. Edmonton, Canada .2002.
- Cuppens, F., Miege, A.: Alert correlation in a cooperative intrusion detection framework. In: Proc. 23rd IEEE Symposium on Security and Privacy, pp. 202-215. Toulouse, France .2002.
- Faour, A., Leray, P., Eter, B.: Automated filtering of network intrusion detection alerts. In: Proc. 1st Joint Conf. on Security in Network Architectures and Security of Information Systems, pp. 277-291. Seignosse, France .2006.
- N. Monmarche, M. Slimane and G. Venturini, "On improving clustering in numerical databases with artificial ants" Advances in Artificial Life, 1999, pp. 626-635.
- [10] J.-L. Deneubourg, S. Gross, N. Franks, A. Sendova-Franks, C. Detrain and L. Chretien, "The dynamics of collective sorting: Robot-like ants and ant-like robots", In Proceedings of the First International Conference on Simulation of Adaptive Behavior: From Animals to Animats, Cambridge, MA, MIT Press, 1991, pp. 356-363.
- of clustering ants", Cambridge: MIT Press, In D. Cliff, P. Husbands, J.-A.Meyer, & S.W. Wilson (Eds.), From animals to animats: Proceedings of the Third International Conference on Simulation of Adaptive Behavior, 1994, pp. 501-508.
- E. Lumer and B. Faieta, "Exploratory database analysis via self organization", 1995.
- H. Gutowitz, 'Complexity-seeking ants', In Proc. of the Third European Conference on Artificial Life, 1993.
- W. Ngenkaew, Satoshi Ono and S. Nakayama, 'Pheromone- Based Concept in Ant Clustering', In Proc. of 3rd International conf. on Intelligent System and Knowledge Engineering, pp. 308-312, 2008.
- [15] J. Handl, J. Knowles and M. Dorigo, 'Ant Based clustering: a comparative study of its relative performance with respect to kmeans, average link and 1-D-som', Technical Report No. TR/IRIDIA/2003-24, Universite Libre de Bruxelles, Belgium, 2003.
- J.B. Brown and M. Huber, 'Pseudo-hierarchical ant-based clustering using Automatic Boundary Formation and a Heterogeneous Agent Hierarchy to Improve Ant-Based Clustering Performance', 2010 IEEE international conference on SMC, pp. 2016-2024, 2010.
- Shanfei Li, Wei Huang, Kewei Yang, Yuejin Tan, Improved

Ant-Colony Clustering Algorithm Based On the Innovational

Distance Calculation Formula', 2010 Third International Conference on Knowledge Discovery and Data Mining, pp. 342 346, 2010.

[18] Hong Jiang, Qingsong Yu and Yu Gong, 'An Improved Ant Colony Clustering Algorithm', 3rd International Conference on

ISSN (Online) : 2278-1021 ISSN (Print) : 2319-5940



International Journal of Advanced Research in Computer and Communication Engineering Vol. 3, Issue 12, December 2014

Biomedical Engineering and Informatics, IEEE 978-1-4244-6498-2/10, pp. 2368-2372, 2010.

- [19] I. El-Feghi, M. Errateeb, M. Ahmadi and M. A. Sid-Ahmed, 'An Adaptive Ant-Based Clustering Algorithm with Improved Environment Perception' International Conference on Systems, Man, and Cybernetics, San Antonio, TX, USA October 2009 published in IEEE 978-1-4244-2794-9/09, pp. 1431-1438, 2009.
- [20] N. Monmarche, M. Slimane and G. Venturini, "On improving clustering in numerical databases with artificial ants", Advances in Artificial Life, 1999, pp. 626-635.
- [21] N. Monmarche, "On Data Clustering with Artificial Ants", In: Freitas AA, (ed.), Data Mining with Evolutionary Algorithms: Research Directions – Papers from the AAAI Workshop, AAAI Press, 1999, pp. 23-26.